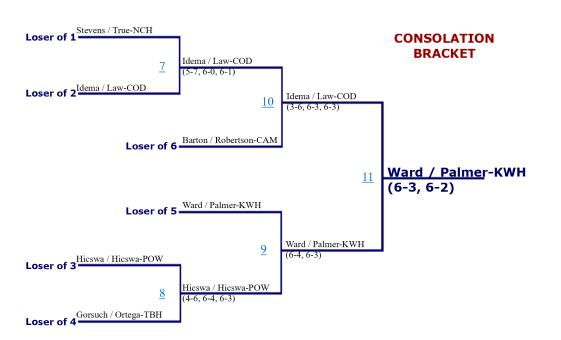
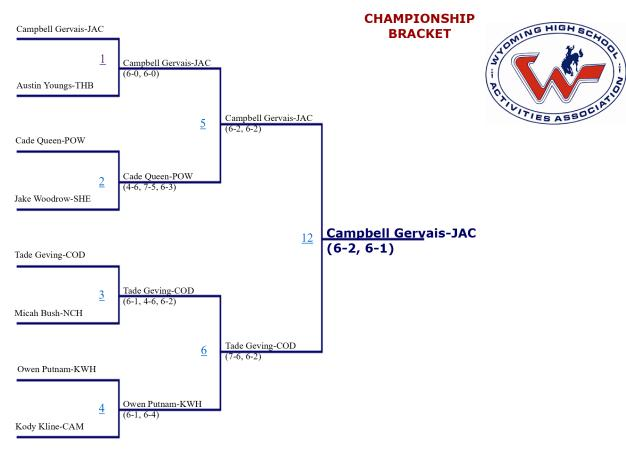
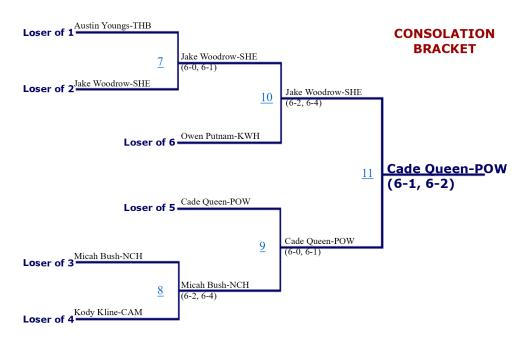
2022 Regional Tennis Tournament - North #1 Boys Doubles






2022 Regional Tennis Tournament - North #1 Boys Singles



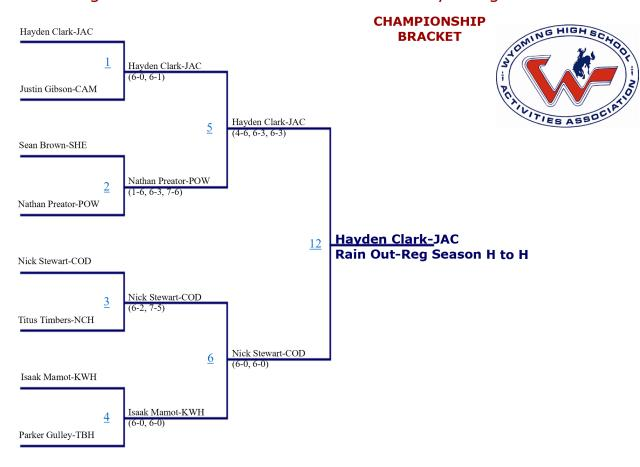



2022 Regional Tennis Tournament - North #2 Boys Doubles






2022 Regional Tennis Tournament - North #2 Boys Singles





2022 Regional Tennis Tournament - North #3 Boys Doubles







2022 North Regional Tennis Tournament

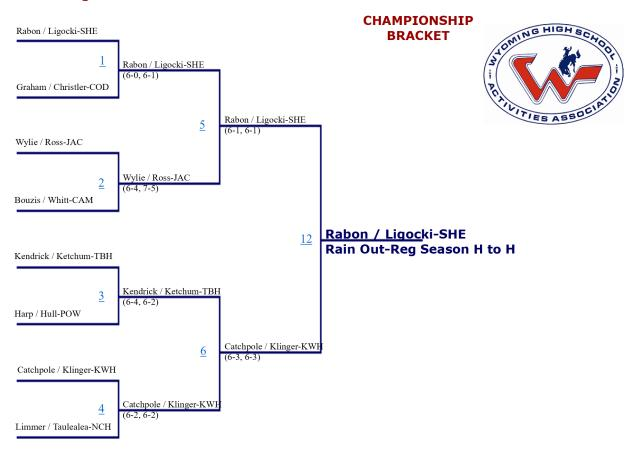
Boy's Team Scores

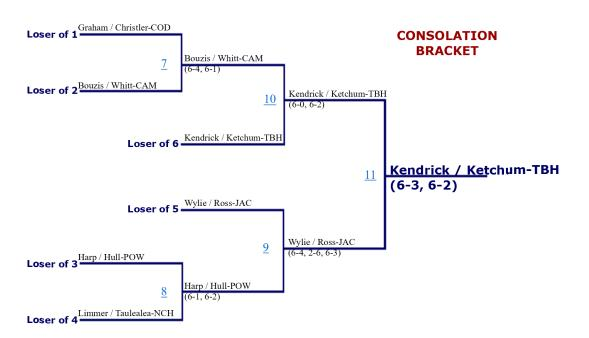
Place	School	Score
1	Jackson	64
2	Cody	54
3	Sheridan	34
4	Kelly Walsh	28
5	Powell	26
6	Campbell County	8
7	Natrona	7
8	Thunder Basin	3

The point values, by place, for each bracket will be totaled at the end of the tournament to determine team scores.


#1 Singles #2 Singles		gles	#1 Doubles		#2 Doubles		#3 Doubles		
Place	Pts.	Place	Pts.	Place	Pts.	Place	Pts.	Place	Pts.
1	18	1	15	1	15	1	12	1	9
2	15	2	12	2	12	2	10	2	7
3	12	3	9	3	9	3	7	3	4
4	8	4	6	4	6	4	4	4	3
5 & 6	4	5 & 6	3	5 & 6	3	5 & 6	3	5 & 6	2
7 & 8	0	7 & 8	0	7 & 8	0	7 & 8	0	7 & 8	0

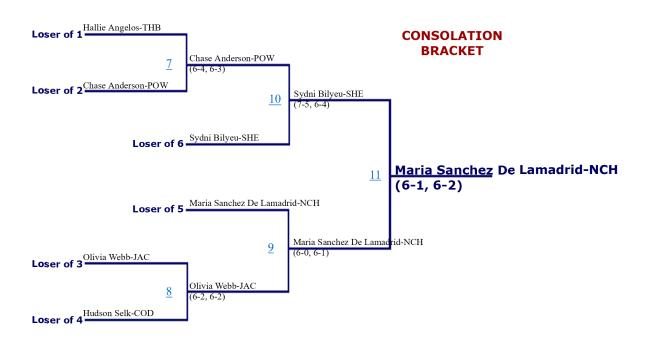
2022 Regional Tennis Tournament - North #1 Girls Doubles



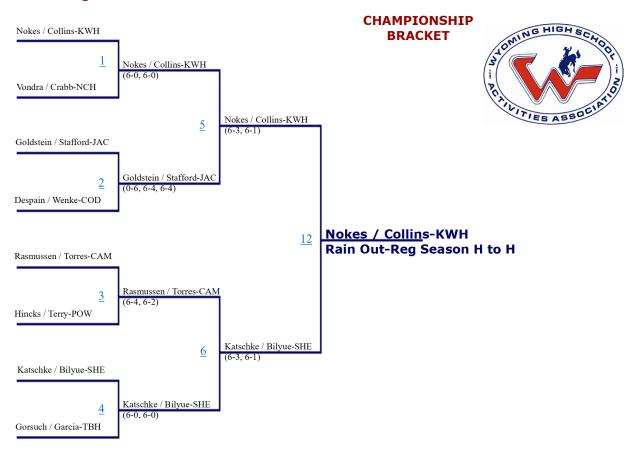



2022 Regional Tennis Tournament - North #1 Girls Singles






2022 Regional Tennis Tournament - North #2 Girls Doubles







2022 Regional Tennis Tournament - North #2 Girls Singles





2022 Regional Tennis Tournament - North #3 Girls Doubles







2022 North Regional Tennis Tournament

Girl's Team Scores

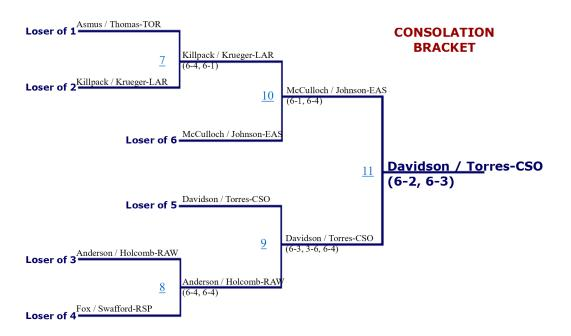
Place	School	Score
1	Kelly Walsh	58
2	Sheridan	48
3	Campbell County	34
4	Natrona	20
5	Jackson	19
6	Cody	16
7	Powell	15
8	Thunder Basin	11

The point values, by place, for each bracket will be totaled at the end of the tournament to determine team scores.

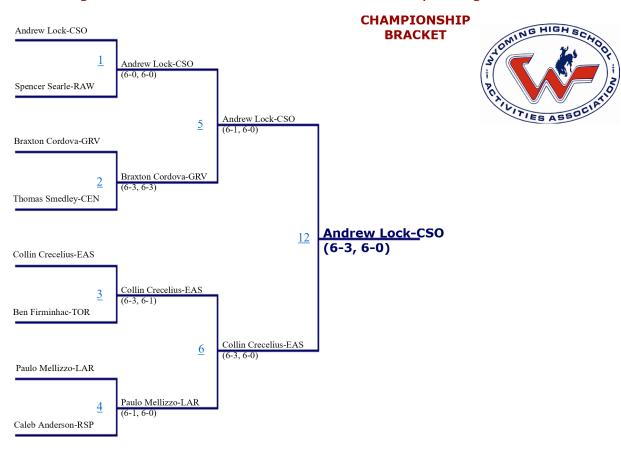
#1 Singles #2 Singles		gles	#1 Doubles		#2 Doubles		#3 Doubles		
Place	Pts.	Place	Pts.	Place	Pts.	Place	Pts.	Place	Pts.
1	18	1	15	1	15	1	12	1	9
2	15	2	12	2	12	2	10	2	7
3	12	3	9	3	9	3	7	3	4
4	8	4	6	4	6	4	4	4	3
5 & 6	4	5 & 6	3	5 & 6	3	5 & 6	3	5 & 6	2
7 & 8	0	7 & 8	0	7 & 8	0	7 & 8	0	7 & 8	0


2022 Regional Tennis Tournament - South #1 Boys Doubles





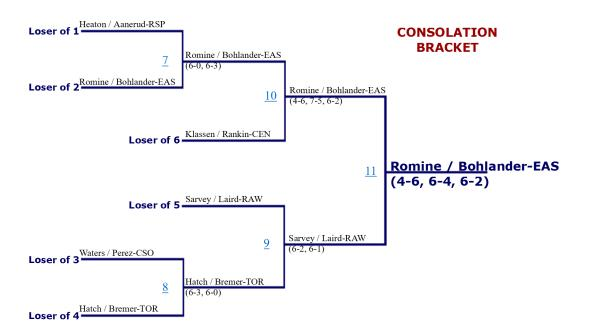
2022 Regional Tennis Tournament - South #1 Boys Singles



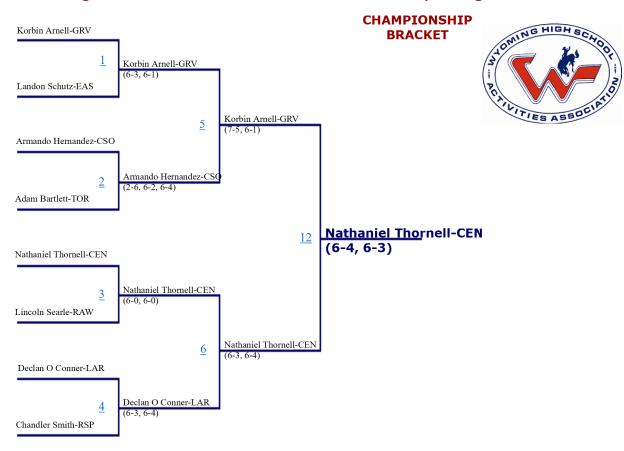



2022 Regional Tennis Tournament - South #2 Boys Doubles






2022 Regional Tennis Tournament - South #2 Boys Singles





2022 Regional Tennis Tournament - South #3 Boys Doubles







2022 South Regional Tennis Tournament

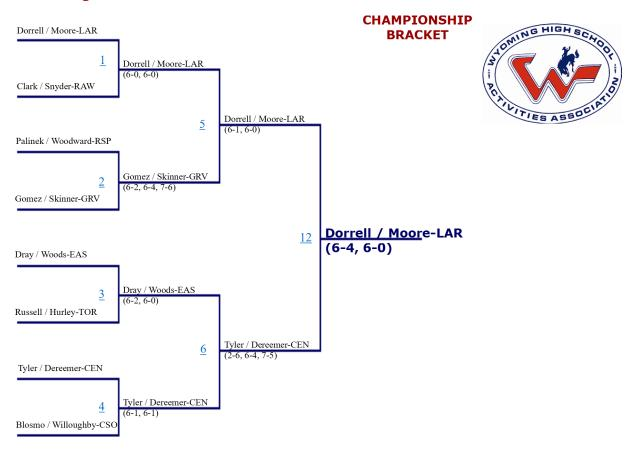
Boy's Team Scores

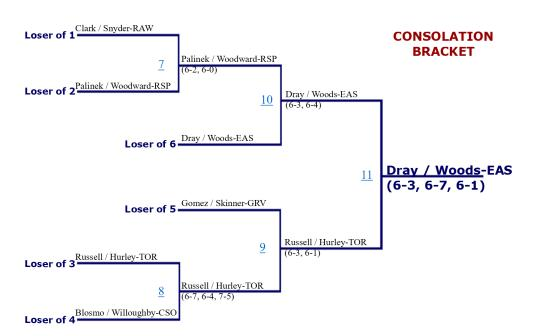
Place	School	Score
1	Green River	54
2	Laramie	43
3	Central	38
4	South	35
5	East	31
6	Rawlins	10
7	Torrington	10
8	Rock Springs	2

The point values, by place, for each bracket will be totaled at the end of the tournament to determine team scores.

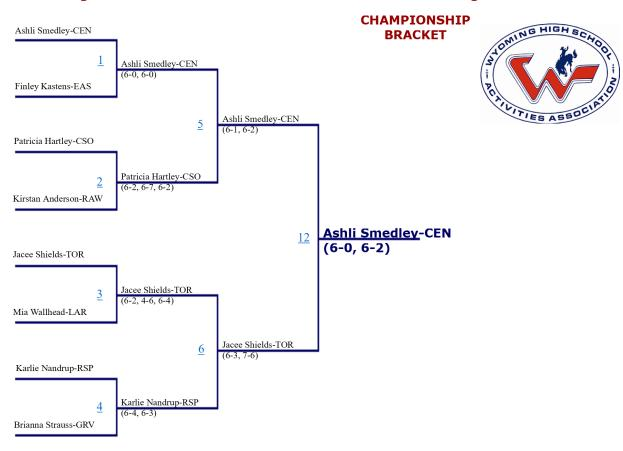
#1 Singles #2 Singles		gles	#1 Doubles		#2 Doubles		#3 Doubles		
Place	Pts.	Place	Pts.	Place	Pts.	Place	Pts.	Place	Pts.
1	18	1	15	1	15	1	12	1	9
2	15	2	12	2	12	2	10	2	7
3	12	3	9	3	9	3	7	3	4
4	8	4	6	4	6	4	4	4	3
5 & 6	4	5 & 6	3	5 & 6	3	5 & 6	3	5 & 6	2
7 & 8	0	7 & 8	0	7 & 8	0	7 & 8	0	7 & 8	0


2022 Regional Tennis Tournament - South #1 Girls Doubles



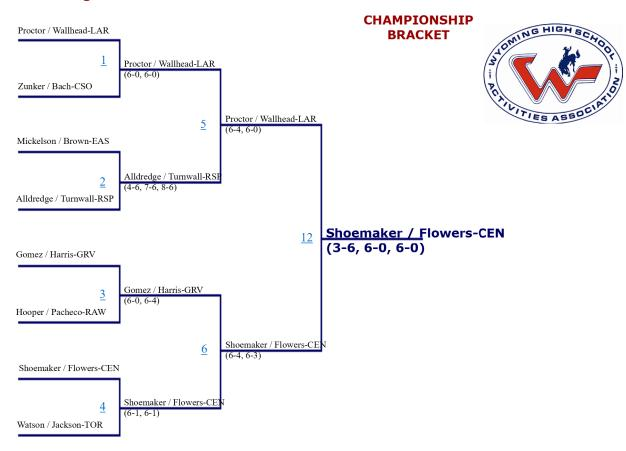



2022 Regional Tennis Tournament - South #1 Girls Singles







2022 Regional Tennis Tournament - South #2 Girls Doubles



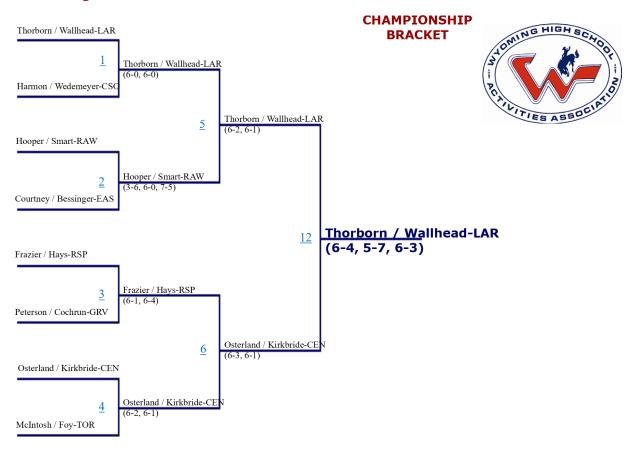


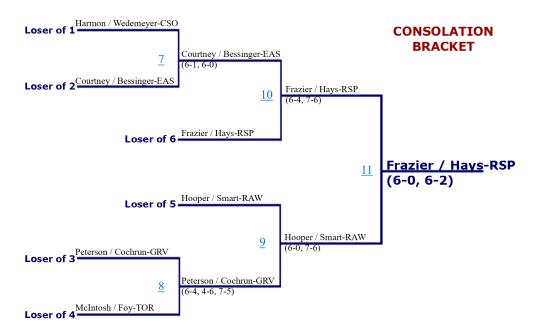
2022 Regional Tennis Tournament - South #2 Girls Singles





2022 Regional Tennis Tournament - South #3 Girls Doubles







2022 South Regional Tennis Tournament

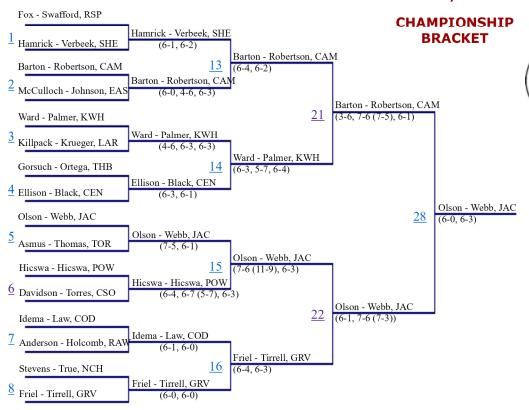
Girl's Team Scores

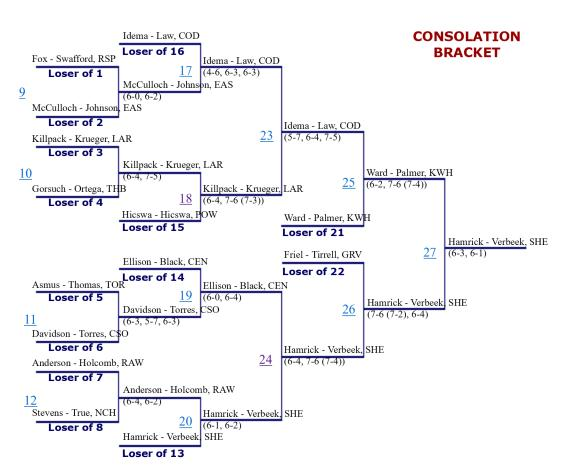
Place	School	Score
1	Central	64
2	Laramie	46
3	Rock Springs	29
4	Torrington	27
5	Green River	23
6	East	14
7	South	13
8	Rawlins	7

The point values, by place, for each bracket will be totaled at the end of the tournament to determine team scores.

#1 Singles #2 Singles		gles	#1 Doubles		#2 Doubles		#3 Doubles		
Place	Pts.	Place	Pts.	Place	Pts.	Place	Pts.	Place	Pts.
1	18	1	15	1	15	1	12	1	9
2	15	2	12	2	12	2	10	2	7
3	12	3	9	3	9	3	7	3	4
4	8	4	6	4	6	4	4	4	3
5 & 6	4	5 & 6	3	5 & 6	3	5 & 6	3	5 & 6	2
7 & 8	0	7 & 8	0	7 & 8	0	7 & 8	0	7 & 8	0

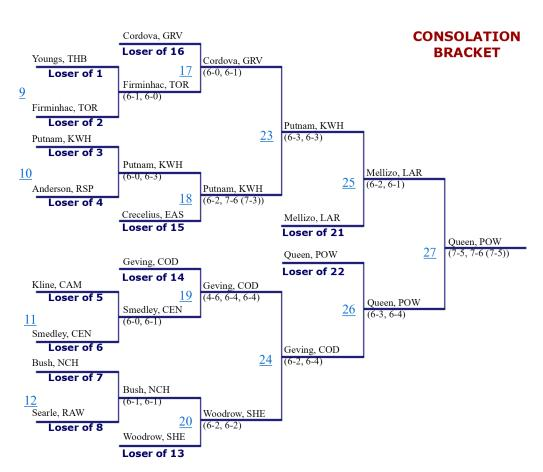
2022 State Tennis Tournament - Boys #1 Doubles



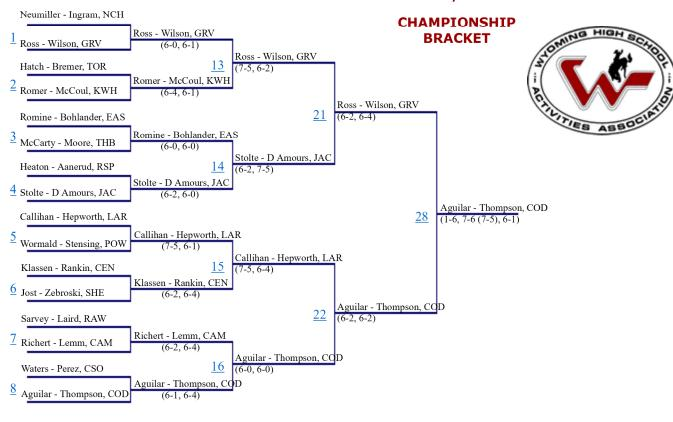


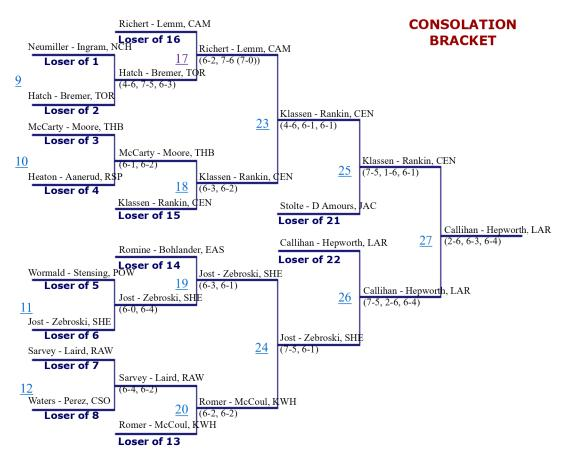
2022 State Tennis Tournament - Boys #1 Singles






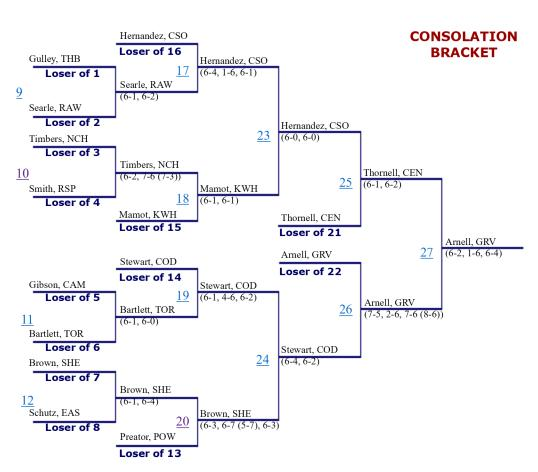
2022 State Tennis Tournament - Boys #2 Doubles






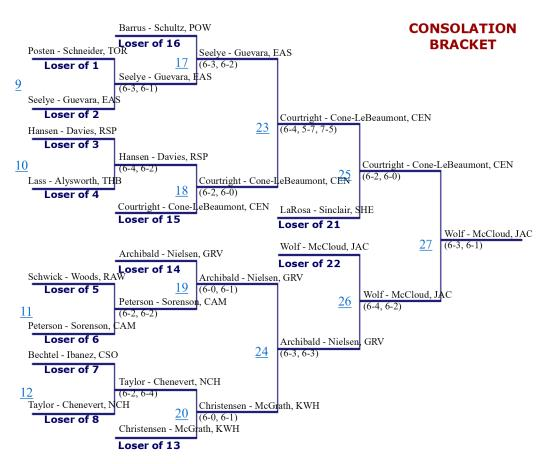
2022 State Tennis Tournament - Boys #2 Singles





2022 State Tennis Tournament - Boys #3 Doubles







WHSAA State Tennis Championships


Boy's Team Scores

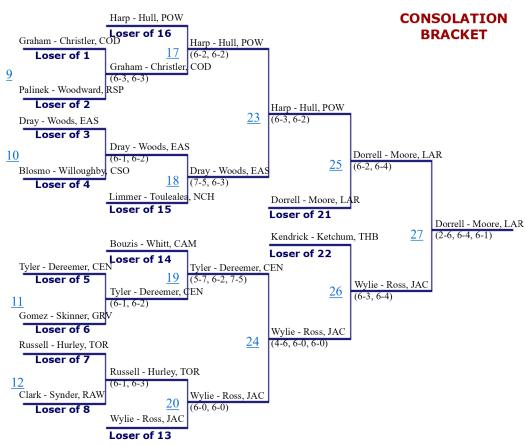
Place	School	Score
1	Jackson	49
2	Laramie	41
3	Cody	35
4	Green River	26
5	South	22
6	Sheridan	18
7	Central	16
8	Kelly Walsh	15
9	Campbell County	14.5
10	Powell	14.5
11	East	4
12	Torrington	3
13	Rawlins	3
14	Natrona	2.5
15	Thunder Basin	1
16	Rock Springs	0.5

The point values, by place, for each bracket will be totaled at the end of the tournament to determine team scores.


#1 Singles		#2 Sing	les	#1 Doub	les	#2 Doub	les	#3 Doub	les
Place	Pts.	Place	Pts.	Place	Pts.	Place	Pts.	Place	Pts.
1	18	1	15	1	15	1	12	1	9
2	15	2	12	2	12	2	10	2	7
3	12	3	9	3	9	3	7	3	4
4	8	4	6	4	6	4	4	4	3
5 & 6	4	5 & 6	3	5 & 6	3	5 & 6	3	5 & 6	2
7 & 8	2	7 & 8	2	7 & 8	2	7 & 8	2	7 & 8	1
9 thru 12	1	9 thru 12	1	9 thru 12	1	9 thru 12	1	9 thru 12	0.5

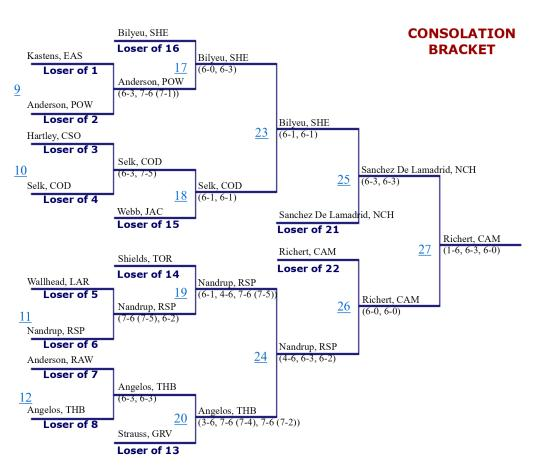
2022 State Tennis Tournament - Girls #1 Doubles





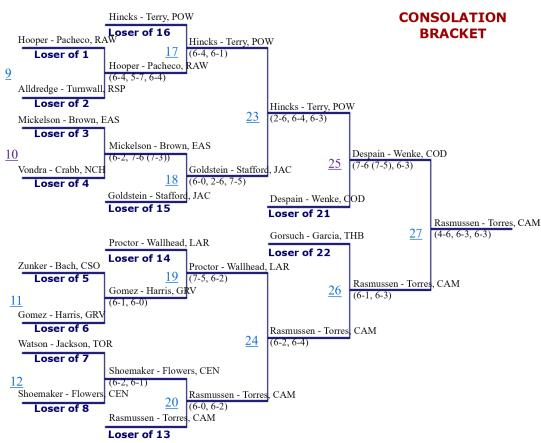
2022 State Tennis Tournament - Girls #1 Singles






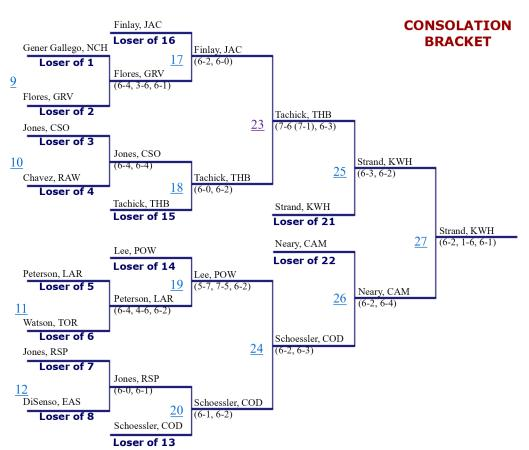
2022 State Tennis Tournament - Girls #2 Doubles







2022 State Tennis Tournament - Girls #2 Singles





2022 State Tennis Tournament - Girls #3 Doubles







WHSAA State Tennis Championships

Girl's Team Scores

Place	School	Score
1	Kelly Walsh	68
2	Sheridan	48
3	Central	41
4	Campbell County	26.5
5	Jackson	15
6	Laramie	14
7	Cody	12
8	Thunder Basin	11
9	Powell	9.5
10	Natrona	9
11	Rock Springs	6
12	Green River	3
13	East	3
14	Torrington	2.5
15	Rawlins	2
16	South	1.5

The point values, by place, for each bracket will be totaled at the end of the tournament to determine team scores.

#1 Singles #		#2 Sing	les	#1 Doub	les	#2 Doub	les	#3 Doub	les
Place	Pts.	Place	Pts.	Place	Pts.	Place	Pts.	Place	Pts.
1	18	1	15	1	15	1	12	1	9
2	15	2	12	2	12	2	10	2	7
3	12	3	9	3	9	3	7	3	4
4	8	4	6	4	6	4	4	4	3
5 & 6	4	5 & 6	3	5 & 6	3	5 & 6	3	5 & 6	2
7 & 8	2	7 & 8	2	7 & 8	2	7 & 8	2	7 & 8	1
9 thru 12	1	9 thru 12	1	9 thru 12	1	9 thru 12	1	9 thru 12	0.5